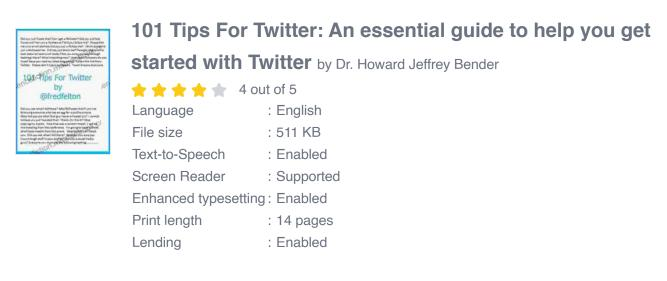
An Essential Guide To Help You Get Started With Twitter

Twitter is a powerful social media platform that can be used to connect with friends and family, share news and information, and promote your business. With over 330 million active users, Twitter is one of the most popular social media platforms in the world.





This guide will teach you everything you need to know to get started with Twitter, including how to:

- Create an account
- Follow people
- Tweet
- Use hashtags

Creating an Account

To create a Twitter account, visit the Twitter website and click on the "Sign up" button. You will need to provide your name, email address, and a password. You can also choose to sign up with your phone number.

Once you have created an account, you will be asked to choose a username. Your username is the name that will appear next to your tweets. It is important to choose a username that is easy to remember and that is relevant to your interests.

Following People

Once you have created an account, you can start following people. To follow someone, simply click on their profile and click on the "Follow" button. You can also search for people by their name or username.

When you follow someone, you will see their tweets in your timeline. Your timeline is a stream of tweets from the people you follow.

Tweeting

To tweet, simply click on the "Tweet" button and type your message. You can also add images, videos, or links to your tweets.

When you tweet, your message will be sent to all of your followers. You can also choose to make your tweets public, which means that anyone on Twitter can see them.

Using Hashtags

Hashtags are a way to categorize your tweets and make them easier to find. To use a hashtag, simply include the # symbol followed by the

keyword or phrase you want to use.

For example, if you are tweeting about your favorite TV show, you could use the hashtag #TVShow. This will make your tweet more likely to be seen by other people who are interested in the same show.


Twitter is a powerful social media platform that can be used to connect with friends and family, share news and information, and promote your business. This guide has taught you everything you need to know to get started with Twitter. Now go out there and start tweeting!



101 Tips For Twitter: An essential guide to help you get started with Twitter by Dr. Howard Jeffrey Bender


🚖 🚖 🚖 🚖 4 out of 5	
Language	: English
File size	: 511 KB
Text-to-Speech	: Enabled
Screen Reader	: Supported
Enhanced typesetting : Enabled	
Print length	: 14 pages
Lending	: Enabled





Clean(ish) Food for People Who Like to Eat Dirty

By: [Your Name] Are you tired of feeling guilty about your food choices? Do you crave delicious, satisfying meals but worry about the health...



The Handbook for Educators: A Comprehensive Guide to Teaching and Learning

The Handbook for Educators is a comprehensive resource for educators of all levels, from preschool to higher education. This handbook provides essential...