
UDL for Language Learners: Unlocking Access and Enhancing Success

Universal Design for Learning (UDL) is a framework and set of principles that aim to create learning environments that are accessible and effective for all learners, regardless of their abilities, disabilities, or learning styles. UDL has been widely recognized as an effective approach to meeting the diverse needs of students in regular and special education settings. For language learners, UDL can provide a powerful framework for creating learning experiences that are inclusive and supportive, empowering them to achieve their full potential.

Benefits of UDL for Language Learners

UDL offers numerous benefits for language learners, including:



UDL for Language Learners by RaShelle Workman

★★★★★ 4.9 out of 5
Language : English
File size : 2810 KB
Text-to-Speech : Enabled
Enhanced typesetting: Enabled
Word Wise : Enabled
Print length : 147 pages
Screen Reader : Supported



* Increased accessibility: UDL principles ensure that learning materials and activities are accessible to all learners, regardless of their sensory, physical, learning, or linguistic abilities. * Enhanced engagement: By

providing multiple means of representation, engagement, and assessment, UDL helps to engage learners and maintain their motivation. * Improved outcomes: By addressing the diverse learning needs of students, UDL has been shown to improve learning outcomes for all learners, including those with disabilities and language-learning challenges. * Reduced barriers to participation: UDL removes barriers to participation by providing flexible learning opportunities that accommodate different learning styles and abilities.

Key Principles of UDL

UDL is based on three key principles:

* Multiple means of representation: Provide information in different formats (e.g., visual, auditory, tactile, text-to-speech) so that learners can access and engage with the material in ways that are most appropriate for them. * Multiple means of engagement: Offer a range of interactive activities, hands-on learning experiences, and opportunities for collaboration to enable learners to engage with the material in ways that are meaningful and motivating. * Multiple means of assessment: Use a variety of assessment methods (e.g., portfolios, presentations, projects) to assess learners' understanding in ways that are fair and authentic.

Implementation of UDL in Language Learning

UDL can be implemented in various aspects of language learning, including:

* Instructional materials: Provide textbooks, handouts, and other resources in accessible formats (e.g., digital, audio, text-to-speech) and with visual aids (e.g., charts, graphs, videos). * Activities: Offer a range of

interactive activities that cater to different learning styles and abilities, such as group discussions, role-playing, simulations, and games. *

Assessment: Use a variety of assessment methods that allow learners to demonstrate their understanding in different ways, such as written essays, oral presentations, and portfolios. * **Classroom environment:** Create a supportive and inclusive classroom environment where learners feel comfortable asking questions, seeking help, and participating fully.

Examples of UDL in Action

Here are some specific examples of how UDL can be applied in language learning:

* Using a text-to-speech tool to provide audio support for learners who struggle with reading. * Offering visual aids such as charts and diagrams to support learners who prefer to learn visually. * Providing opportunities for hands-on activities such as role-playing and simulations to engage learners who prefer to learn through experience. * Using online discussion forums to allow learners to participate in asynchronous discussions, providing opportunities for those who may be hesitant to speak up in class. * Creating individual learning plans that provide tailored support and accommodations to meet the specific needs of each learner.


Collaboration and Support

Successful implementation of UDL requires collaboration and support from various stakeholders, including:

* **Teachers:** Teachers need to be trained in UDL principles and provided with ongoing support to implement UDL effectively in their classrooms. *

Parents and caregivers: Parents and caregivers can provide valuable insights into their children's learning needs and can work with teachers to develop individualized UDL plans. * Administrators: Administrators need to provide leadership, resources, and professional development opportunities to support UDL implementation across the school or district. * Assistive technology specialists: Assistive technology specialists can provide expertise and support in selecting and using assistive technology to enhance accessibility for learners with disabilities.

UDL provides a framework for creating learning environments that are inclusive and supportive for all language learners. By implementing UDL principles, educators can empower language learners to overcome barriers, access learning materials, engage in meaningful activities, and achieve their full potential. Collaboration and support from teachers, parents, administrators, and assistive technology specialists are essential for successful UDL implementation. Through UDL, we can create equitable learning opportunities for all language learners, fostering their growth and success.



UDL for Language Learners by RaShelle Workman

4.9 out of 5

Language : English

File size : 2810 KB

Text-to-Speech : Enabled


Enhanced typesetting : Enabled

Word Wise : Enabled

Print length : 147 pages


Screen Reader : Supported





Clean(ish) Food for People Who Like to Eat Dirty

By: [Your Name] Are you tired of feeling guilty about your food choices? Do you crave delicious, satisfying meals but worry about the health...



The Handbook for Educators: A Comprehensive Guide to Teaching and Learning

The Handbook for Educators is a comprehensive resource for educators of all levels, from preschool to higher education. This handbook provides essential...